PIERCE PACIFIC MANUFACTURING, INC.







PARALIFT: REACH FOR A SAFE CHOICE.

Our paralifts are uniquely designed for handling shortwood, while maintaining high visibility for safe and efficient throughput.

KEEP & SAFE DISTANCE 200 FEET | 60 METERS

- Over 20 years of history with Paralift.
- Unsurpassed reliability and performance.
- Simplicity of installation allows you to take advantage of Pierce quality on the carrier of your choice.
- The ability to tailor your paralift to meet your logyard requirements.

Used in:

- Saw mills.
- Pulp mills.
- Paper mills.
- OSB plants.
- Plywood mills.
- Transfer yards.
- Shipyards.

na 🕾

• Unloading trucks and railcars.

Use the Paralift in several applications:

PARALIF

- Feeding mill.
- Hauling.
- Reclaiming.
- · Sorting and selection.
- Stacking.
- Decking.
- Other: steel pipes, railroad ties, scrap metal, rocks poles, lumber, etc.



INCLUDES:

- Bolt-on base bracket.
- Screened main boom and (2) cylinders.
- Auxiliary boom and (2) cylinders.
- Mechanical swivel joint.
- Fore/aft retaining cylinders with lock position.
- Hydraulic cylinders and controls.
- Central lubrication system.
- Railings, frame lights, cabin mirror and light modifications.
- Heavy-duty front steel fenders.
- Hydraulic & electrical installation kit.
- Real time pressure display from OEM computer (available on certain brands only).

HEAVY-DUTY GRAPPLES WITH GEAR ROTATION SYSTEM:

- RL11 (RE150-4)
- RL22 (RE150-2)
- RL24 (RE175-2)

ALL GRAPPLES FEATURE:

- Dual axis grapple pivot.
- Swing motor armor.
- Inside grapple arm plating.
- Integrated 360° rotation.

OPTIONS:

- Grapple retaining chain.
- Front grapple bumper.
- Mechanical kit with or without friction dampener.
- Load sensetive grapple dampener (fore/aft).
- Log pusher.
- LED work light package.

LOADER EQUIPPED WITH:

- Bare front frame [no boom and arm (linkage), cylinder, pin, bucket, etc.] • Maximum permissible counterweight.
- Forestry configuration.
- 3 spool control (attachment) valve.
- 2 axis joysticks for attachment control.
- Rigid wall 26.5" X 25 rated L3-20 ply tires.

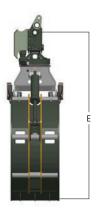



			RL11	RL22	RL24	
GRAPPLE AREA		FT.2	11.98	24.08	26.3	
		m2	1.1	2.2	2.4	
A	GRAPPLE WEIGHT	LB	5125	5608	5774	
		KG	2330	2549	2625	
В	CROSS-SECTION, CLOSED	IN	52.5	72	73.5	
		ММ	1334	1829	1867	
С	SPAN, CLOSED	IN	68.5	89	90	
L		ММ	1740	2261	2286	
D	OPENING	IN	100.5	137.5	137	
U		ММ	2553	3493	3480	
E	SPAN, OPEN	IN	104.5	141.5	141	
Ľ		ММ	2654	3594	3581	
F	HEIGHT, CLOSED	IN	101	123.5	123.5	
Г		ММ	2565	3137	3137	
G	HEIGHT, OPEN	IN	76	88.5	89.5	
0		ММ	1930	2248	2273	
	WIDTH	IN	48	36	36	
		MM	1219	914	914	
RECOMMENDED LOG LENGTH		FT	16	10	10	
		М	5	3	3	

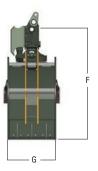
Option weight not included in grapple weight.

Contact Pierce for alternate grapple sizes/recommendations.









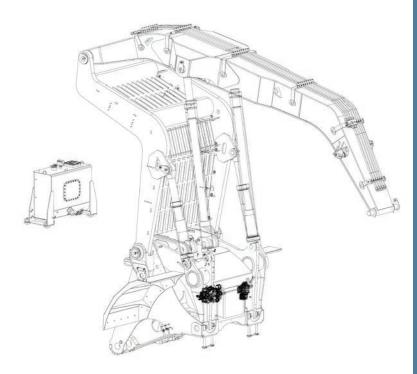


55-225 PARALIFT: GRAPPLE OPTIONS

			RE225-4	RE200-2	RE225-2	RE225-2HDB	RE250-2	RE275-2
GRAPPLE AREA		FT.2	18	34	36	36	41	45
	GRAPPLE AREA		1.7	3.2	3.3	3.3	3.8	4.2
Α	GRAPPLE WEIGHT	LB	7195	7659	8510	9368	9361	9829
A		KG	3270	3481	3868	4258	4255	4468
В	CROSS-SECTION, CLOSED	IN	57	85	89	89	93.5	96
D		MM	1448	2159	2261	2261	2375	2438
С	SPAN, CLOSED	IN	88	104	111.5	111.5	115	121
Ľ		ММ	2235	2642	2832	2832	2921	3073
D	OPENING	IN	120.5	170	171.5	171.5	179.5	186
U		ММ	3061	4318	4356	4356	4559	4724
E	SPAN, OPEN	IN	117.5	173	177.5	177.5	183.5	196
Ľ		MM	2985	4394	4509	4509	4661	4978
F	HEIGHT, CLOSED	IN	107	139	140	140	143	148
1		MM	2718	3531	3556	3556	3632	3759
G	HEIGHT, OPEN	IN	96	95.5	97	97	95.5	98
U		MM	2438	2426	2464	2464	2426	2489
	WIDTH	IN	40	40	40	40	40	39.5
		MM	1016	1016	1016	1016	1016	1003
RECOMMENDED LOG LENGTH		FT	16	8	8	8	8	8
	RECOMMENDED LOG LENGTH		5	3	3	3	3	3

Option weight not included in grapple weight.

Contact Pierce for alternate grapple sizes/recommendations.



PARALIFT

INCLUDES:

- Bolt-on base bracket.
- Screened main boom and (2) cylinders.
- Auxiliary boom and (2) cylinders.
- Mechanical swivel joint.
- Fore/aft retaining cylinders with lock position.
- Hydraulic cylinders and controls.
- Central lubrication system.Railings, frame lights, cabin mirror and light modifications.
- Heavy-duty front steel fenders.
- Hydraulic and electrical installation kit.
- Real time pressure display from OEM computer (available on certain brands only).

HEAVY-DUTY GRAPPLES WITH GEAR ROTATION SYSTEM:

- RE225-4
- RE200-2
- RE225-2
- RE225-2HDB
- RE250-2
- RE275-2

ALL GRAPPLES FEATURE:

- Dual axis grapple pivot.
- Swing motor armor.
- Inside grapple arm plating.
 Integrated 360° rotation.

OPTIONS:

- Grapple retaining chain.
- Front grapple bumper.Mechanical kit with or without friction dampener.
- Load sensetive grapple dampener (fore/aft).
- LED work light package.

LOADER EQUIPPED WITH:

- Bare front frame [no boom and arm (linkage), cylinder, pin, bucket, etc.]
 Maximum permissible counterweight.

- Forestry configuration.
 3 spool control (attachment) valve.
 2 axis joysticks for attachment control.
 Rigid wall 29.5" X 25 rated L4-22 ply tires.

PARALIFT

PIERCE PACIFIC MANUFACTURING, INC.



Pierce Pacific Manufacturing, Inc.

4424 NE 158th Portland, Oregon 97230 USA

Post Office Box 30509 Portland, Oregon 97294 USA

Telephone: 503.808.9110 Toll Free: 800.760.3270 Fax: 503.808.9111

Distribution Warehouses Edmonton, Alberta Canada Jackson, Mississippi USA

www.piercepacific.com